HERCULUX™

H612 SERIES – LOW PROFILE HOUSING

PRODUCT FEATURES:

- » Surface wall mount nominal 6"W×12"L×4"D
- » Heavy duty cold rolled steel or aluminum baseplate
- » One-piece, UV-stabilized polycarbonate lens
- » Eyelid or full face styles available
- » Peace of Mind Guarantee® against breakage



	PROJECT INFORMATION
Job Nai	me
Fixture	Туре
Catalog	g Number
Approv	red by
	,

SPECIFICATIONS

BASEPLATE: <u>H612FL:</u> 16-gauge CRS. White TGIC polyester powder coat — 5-step pre-treatment. Salt spray test: 1,000 hours. Reflectance: 92%. Baseplate provided with four-point mounting holes and one wireway hole. See Ordering Options for marine grade aluminum baseplate (AL). <u>H612FL:</u> 14-gauge aluminum. Baseplate flange interlocks around lens producing maximum moisture deflection and resistance to prying. Baseplate provided with four-point mounting holes and one wireway hole. Standard dark bronze TGIC polyester powder coat — 5-step pre-treatment. See Ordering Information for optional finishes.

LENS: One-piece wraparound lens (UV-stabilized, high impact, virgin injection molded polycarbonate). Smooth exterior, prismatic interior. Nominal thickness: 0.125".

EYELID: High-impact resistant, UV-stabilized injection molded opaque dark bronze polycarbonate. See Ordering Information for optional finishes to match baseplate.

GASKET: Die-cut closed cell neoprene gasket seals lens/baseplate to mounting surface. H612EL: Lens inset into baseplate and sealed with one "O" ring closed cell silicone gasket.

HARDWARE: Four stainless steel Torx® T-20 with center pin fasteners secure lens to baseplate. H612EL: Shoulder fastener design and washer prevent lens/eyelid stress due to over torquing.

ELECTRICAL: Available in 3500K, 4000K, and 5000K color temperatures, 80 CRI. 120-277VAC or 347VAC, 50/60Hz electrical input with high power factor electronic, constant-current driver (>.90 PF). Standard 0-10V dimming with 1-100% range; maximum driver source of 200 μA.

SENSOR & CONTROLS: Optional sensor available with compatible third party controls. To see the full list of compatible controls, click here.

INSTALLATION: Standard four-point mounting required for Peace of Mind Guarantee®.

PHOTOMETRICS: Photometry tested to the IESNA LM-79-08 standard by an ILAC/ISO17025 accredited laboratory. For additional photometric data, please go to www.kenall.com.

WARRANTY: Limited five (5) year LED warranty. Peace of Mind Guarantee against breakage.

LISTINGS: Luminaire is certified to UL Standards by Intertek Testing Laboratory for Wet Location. ADA compliant. Luminaire tested to an IK10 impact protection rating per IEC 60068-2-75:1997-08.





Custom Color (Consult factory)







ORDERING INFORMATION (Ex: H612EL-PP-DB-16L40K-DV)

Model	Lens Type	Finish	Lamp Type	Voltage	Options	Accessory
	PP					
Model		Lamp Type		Options		
H612EL E	yelid		8L35K 8 Watt 3500K LED		AL Marine Grade Alumin	um Baseplate (H612FL only)
H612FL Full Face		8L40K 8 Watt 4000K LED		FS Single Fuse & Holder	, ,	
			8L50K 8 Watt 5000K LED		J.	
Lens Type		16L35K 16 Watt 3500K LED		Accessory		
PP Pearlescent Polycarbonate			16L40K 16 Watt 4000K LED	SA Surface Adapter (specify finish)		
	•		16L50K 16 Watt 5000K LED		SAA Marine Grade Alumin	um Surface Adapter (specify finish)
Finish (H612	2EL only)					
DB Dark Bronze Voltage		Voltage				
MB Matte	e Black		347 347 Volts			
MW Matte	e White		DV 120-277 Volts			
LG Light	Gray					
SL Silver	•					
FG Forest	t Green					



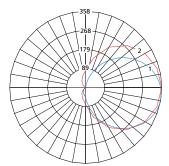
HERCULUX™

H612 SERIES - LOW PROFILE HOUSING

PERFORMANCE		Initial Delivered Lumens				
Model	Lamp Type	@ 25°C	Efficacy (lm/W)	Input Power (W)	Drive Current (mA)	Estd. L70 LED Life (Hrs)
	8L35K	1042	79	13	75	85,000
	8L40K	1042	79	13	75	85,000
LICAREL	8L50K	1136	86	13	75	85,000
H612EL	16L35K	2011	84	24	150	65,000
	16L40K	2011	84	24	150	65,000
	16L50K	2192	91	24	150	65,000
	8L35K	880	80	11	75	85,000
	8L40K	880	80	11	75	85,000
LICAREL	8L50K	952	87	11	75	85,000
H612FL	16L35K	1748	88	20	150	65,000
	16L40K	1748	88	20	150	65,000
	16L50K	1905	96	20	150	65,000

Information subject to change. Visit www.kenall.com for IES files and additional information.

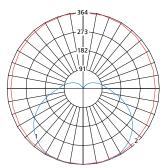
Model: H612EL-PP-MW-16L40K-DV



Max Candela = 358 Located At Horizontal Angle = 90, Vertical Angle = 82.5

— 1 - Vertical Plane Through Horizontal Angles (90-270) (Through Max. Cd.)
2 - Horizontal Cone Through Vertical Angle (82.5) (Through Max. Cd.)

Model: H612FL-PP-MW-16L40K-DV



Max Candela = 364 Located At Horizontal Angle = 90, Vertical Angle = 17.5

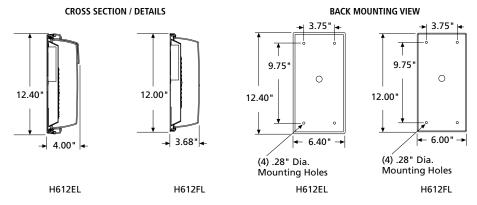
1 - Vertical Plane Through Horizontal Angles (90-270) (Through Max. Cd.)
 2 - Horizontal Cone Through Vertical Angle (17.5) (Through Max. Cd.)



HERCULUX™

H612 SERIES - LOW PROFILE HOUSING

DIMENSIONAL DATA



SURFACE ADAPTER

