# SHERIFF™ TSH5 SERIES

#### PRODUCT FEATURES:

- » Surface mount ceiling or wall; 5"×48"
- » ADA Compliant



PROJECT INFORMATION					
Job Name					
Fixture Type					
Catalog Number					
Approved by					

#### **SPECIFICATIONS**

HOUSING: One-piece seam welded 16-gauge type 304 stainless steel construction. See Ordering Information for finish.

LENS: Cold formed .156" P12 polycarbonate lens. See Options for alternate lenses.

FASTENERS: Torx® Head stainless steel fasteners standard. See Options for stainless steel center-pin reject Allen Head (AH) or Phillips Head (PH) fasteners.

FINISH: Brushed stainless steel finish (#4) or white TGIC polyester powder coat - 5-stage pre-treatment; Salt spray test: 1,000 hours; Reflectance: 92%.

**ELECTRICAL:** Available 3000K, 3500K, 4000K and 5000K color temperatures, 82 CRI. 120-277VAC and 347VAC, 50/60Hz electrical input with serviceable high power factor electronic, constant-current driver (<20% THD, >0.95 PF). Standard 0-10V dimming with 1-100% range and dim-to-dark capabilities. 165μA max. source current. Consult factory for fluorescent option.

SENSOR & CONTROLS: Optional sensor available with compatible third party controls. To see the full list of compatible controls, click here.

INSTALLATION: Six-point (4-foot) mounting required for Peace of Mind Guarantee®. For housing without wiring and mounting holes, see Field Drilled Installation Holes Option (FDIH).

WARRANTY: Limited five (5) year warranty. Peace of Mind Guarantee against breakage.

LISTINGS: UL and CUL listed for Wet Locations – covered ceilings only. UL and CUL listed for Damp Locations – wall mount. ADA compliant. Luminaire tested to an IK10 impact protection rating per IEC 60068-2-75:1997-08.











## ORDERING INFORMATION (Ex: TSH5-48-BSS-45L40K-DCC-DV)

Model Length Finish Lamp Type

TSH5 48

Nominal Length 48 4'

Finish

**BSS** Brushed Stainless Steel Housing **PSS** Painted Stainless Steel Housing

Lamp Type

**45L30K** 45 Watt 3000K LED **45L35K** 45 Watt 3500K LED **45L40K** 45 Watt 4000K LED **45L50K** 45 Watt 5000K LED DCC Driver Type

Driver

DCC 0-10V Dimming LED Driver

Voltage

Voltage

**DV** 120-277 Volts **120** 120 Volt **277** 277 Volt **347** 347 Volt Options

Options

.187 " P12 Polycarbonate Lens
 AH Allen Head fasteners
 FDIH Field Drilled Installation Holes
 FS Single Fuse & Holder
 Two 1/2" EMT Conduit Entry Knockouts (one per end cap)
 OP Opal Polycarbonate Lens
 PH Phillips Head fasteners

SSIN Stainless Steel Interior



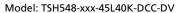
## SHERIFF™

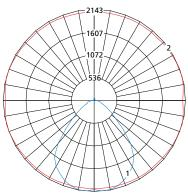
#### **TSH5 SERIES**

#### PERFORMANCE

	Initial Delivered Lumens				
Lamp Type	@ 25°C	Efficacy (lm/W)	Input Power (W)	Drive Current (mA)	Estd. L70 LED Life (Hrs)
45L30K	4,534	94	- - 48	100	80,000
45L35K	4,674	97			
45L40K	4,834	101			
45L50K	5,165	108			

Information subject to change without notice. Photometry tested to the IESNA LM-79-08 standard by an ILAC/ISO17025 accredited laboratory. For photometric data, please go to www.kenall.com





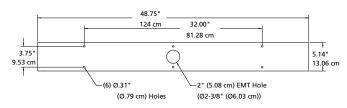
 $Maximum\ Candela = 2143\ Located\ At\ Horizontal\ Angle = 195, Vertical\ Angle = 5$ 

— 1 - Vertical Plane Through Horizontal Angles (195-15) (Through Max. Cd.)

— 2 - Horizontal Cone Through Vertical Angle (5) (Through Max. Cd.)

## **DIMENSIONAL DATA**

#### MOUNTING HOLES



#### **CROSS SECTION**



