ENVIROSEAL™

ES5 SERIES

PRODUCT FEATURES:

- » Surface mount ceiling or wall; 5"×24" (12.70cm×60.96cm), 5"×36" (12.70cm×91.44cm), 5"×48" (12.70cm×121.92cm), 5"×96" (12.70cm×243.84cm)
- » Cold rolled steel or stainless steel housing for corrosion resistance
- » Continuous row mount for multiple luminaires
- » IP65 Option available



	PROJECT INFORMATION
Job Name	
Fixture Typ	e
Catalog Ni	umber
3	
Approved	by

SPECIFICATIONS

HOUSING: One-piece, seam-welded 20-gauge CRS. Base provided with four-point mounting holes and one wireway hole. Lens is positioned in baseplate channels and retained with stainless steel fastener(s). Base mounts flush to ceiling or wall surface.

LENS/GASKET: UV-stabilized, pearlescent or clear polycarbonate. Smooth exterior, linear prismatic interior. Nominal thickness .125" (.32cm). IP65 option provided with linear silicone gasket to seal lens frame to housing

FINISH: Brushed stainless steel finish (#4B) or white TGIC polyester powder coat - 5-stage pre-treatment; Salt spray test: 1,000 hours; Reflectance: 92%.

HARDWARE: One Type 302 stainless steel Phillips head fastener secures lens in housing channel.

ELECTRICAL: LED: Available 3000K, 3500K, 4000K and 5000K color temperatures, 82 CRI. 120-277VAC or 347VAC, 50/60Hz electrical input with serviceable high power factor electronic, constant-current driver (<20% THD, >0.95 PF). Standard 0-10V dimming with 1-100% range and dim-to-dark capabilities (non dim-to-dark with 347V); 330µA max. source current. Optional embedded microwave motion sensor (MS) has factory default settings of 20 minute time out, dims down to 30%. LF: Class P ballast. Fluorescent electronic 120/277 or 347 voltage ballasts, high power factor. Optional one-lamp 90 minute nickel-cadmium battery pack (EL) includes inverter charger, test switch and charging indicator lamp.

SENSOR & CONTROLS: Optional sensor available with compatible third party controls. To see the full list of compatible controls, click here.

SOCKETS: Shock-resistant fluorescent sockets with internal locking collar to ensure positive lamp retention. Three year warranty on LED lamps and driver for defects resulting in a fixture lumen depreciation of 30% or greater.

WARRANTY: Limited five (5) year LED warranty. Peace of Mind Guarantee against breakage.

LISTINGS: UL and CUL listed for Wet Location - covered ceiling. UL and CUL listed for Damp Location - horizontal wall mount. Optional UL and CUL Listed for Wet Location (WW Option) horizontal wall mount. Optional UL certified IP65 per IEC 60598 (IP65 Option) - ceiling mount.







ORDERING INFORMATION (Ex: ES5-48-1-45L50K-DCC-1-DV-2H-PP-FS)

Model	Length	Lamp Qty/Lamp Type	Ballast/Driver Type	Ballast/Driver Qty	Voltage	Housing	Lens Type	Options	
ES5									

Nominal Length 24 2' (60.96cm) 36 3' (91.44cm) 48 4' (121.92cm) 96 8' (243.84cm)		Lamp Qty/Type (cont'd) 8' (243.84cm) Lengths (Lamp Qty per 4' (121.92cm) Cross Section 1-45130K			
Lamp Qty/	Туре	1-45	L50K	45 Watt 5000K LED	
2' (60.96cr	n) Lengths	1-28	•	F28T5	
1-25L30K	25 Watt 3000K LED	2-28	•	F28T5	
1-25L35K	25 Watt 3500K LED	1-32		F32T8	
1-25L40K	25 Watt 4000K LED	2-32		F32T8	
1-25L50K	25 Watt 5000K LED	1-54		F54T5HO	
1-14▲	F14T5	2-54		F54T5HO	
2-14	F14T5				
1-17	F17T8	Balla	st Typ	e	
2-17	F17T8	DCC	Dimn	ning Constant Current (LED)	
1-31U	F31T8 – 1.62" (4.11cm) U	IS	Elec -	<10% THD Instant Start (T8)	
2-31U	F31T8 – 1.62" (4.11cm) U	RS	Elec -	<10% THD Rapid Start (T5, T5HO, T8)	
		SB	Speci	ified Ballast	
<u>3' (91.44cr</u>	n) Lengths				
1-21	F21T5	Balla	st Qu	antity	

Voltage

347 347 Volt

Housing Options

120-277 Volts

1-21	F21T5	Ball	ast Quan
2-21	F21T5	1	One
1-25	F25T8	2	Two
2-25	F25T8		

4' (121.92cm) Lengths							
1-45L30K	45 Watt 3000K LED						
1-45L35K	45 Watt 3500K LED						
1-45L40K	45 Watt 4000K LED						
1-45L50K	45 Watt 5000K LED						
1-28▲	F28T5						
2-28*	F28T5						

20-Ga CRS; Painted 2H P5H 20-Ga 304SS; Painted 20-Ga 304SS; Brushed 5H 1-32 F32T8 PXH 20-Ga 316SS: Painted F32T8 20-Ga 316SS: Brushed 2-32 хн F54T5H0 1-54 F54T5H0

Lens Type					
PP	Pearlescent Polycarbonate				
CP▼	Clear Polycarhonate				

Options	
LEL*	LED Emergency Battery Backup (45L lamp type only)
EL*‡	Standard Lumen EL Pack (450 lumens) (n/a with LED)
PEL*‡	High Lumen EL Pack (1100 lumens) (n/a with LED)
SEL*‡	Specified EL Pack (n/a with LED)
FS▲	Single Fuse & Holder
HC^	Row Mount Hub Connector (see KO option)
KO^	Continuous Row Mount875" (2.22cm) diameter kr

Continuous Row Mount - .875" (2.22cm) diameter knockout in end caps (see HC option for Kenall supplied attachment connector) PM^† Pendant Mount (damp locations only) – suspension hardware by others TN120 120 Volt, 13 Watt Twin Tube NPF Night Light (n/a with LED) 277 Volt, 13 Watt Twin Tube NPF Night Light (n/a with LED)

TN277 IP65**● UL certified IP65 - Ceiling Mount (w/removable end caps not suitable for continuous row mount) ww*+• UL/CUL Wet Location Listing – Horizontal Wall Mount

(w/removable end caps – not suitable for continuous row mount) Tamper Resistant Torx® Fastener TR

Motion Sensor (4' LED only; n/a with 347 Voltage) MS

- n/a with 347V
- Option not available with 2' (60.96cm) fixtures, with LED, or F21T5 lamps
- n/a with KO or PM options
- n/a with IP65 or WW options
- n/a with IP65 option
- 347V available only with F25T8/F32T8 Lamps
- Consult factory for pendant mount hole locations.
- Add .375" (.95cm) to overall length
- n/a with LED



ENVIROSEAL™

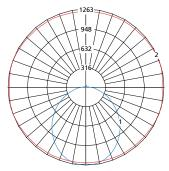
ES5 SERIES

PERFORMANCE

		Initial Delivered Lumens				
Length	Lamp Type	@ 25°C	Efficacy (lm/W)	Input Power (W)	Drive Current (mA)	Estd. L70 LED Life (Hrs)
2'	25L30K	2,205	88	25	100	80,000
	25L35K	2,273	91			
	25L40K	2,351	94			
	25L50K	2,412	96			
4'	45L30K	4,410	90	49	100	80.000
	45L35K	4,546	93			
	45L40K	4,701	96			80,000
	45L50K	4,825	98			

Displayed information above is for PP lens type. Info subject to change. Visit www.kenall.com for IES files and additional information.



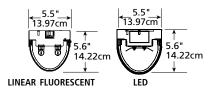


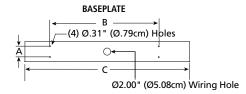
 $\mbox{Max Candela} = \mbox{1263 Located At Horizontal Angle} = \mbox{15, Vertical Angle} = \mbox{5}$

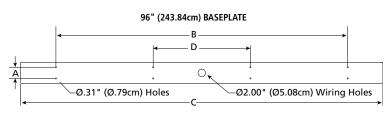
— 1 - Vertical Plane Through Horizontal Angles (15 - 195) (Through Max. Cd.)
— 2 - Horizontal Cone Through Vertical Angle (5) (Through Max. Cd.)

DIMENSIONAL DATA

CROSS SECTION







DIMENSIONAL DATA (IN INCHES & CENTIMETERS)								
	`A	В	<u> </u>	D				
ES524 – T5	3.00	16.00	23.25					
cm	7.62	40.64	59.06					
ES524 – T8	3.00	16.00	24.75					
_cm	7.62	40.64	62.87					
ES536 – T5	3.00	20.00	35.00					
cm	7.62	50.80	88.90					
ES536 – T8	3.00	20.00	36.75					
_cm	7.62	50.80	93.35					
ES548 – T5	3.00	32.00	46.75					
cm	7.62	81.28	118.75					
ES548 – T8/LED	3.00	32.00	48.75					
_cm	7.62	81.28	123.83					
ES596 – T5	3.00	78.00	92.87	26.00				
cm	7.62	198.12	235.89	66.04				
ES596 – T8	3.00	78.00	96.83	26.00				
_cm	7.62	198.12	245.95	66.04				

